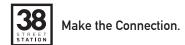
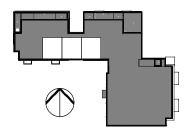
38 28

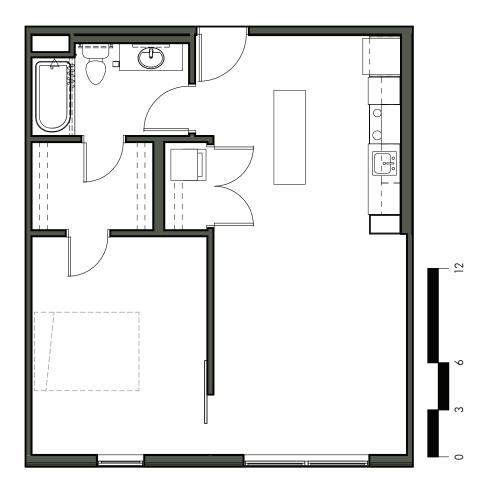






1 Bedroom 1 Bathroom 686 sq. ft.

unit(s)
413, 415, 417



- Sliding barn door divider
- In-unit washer/dryer
- Solid surface kitchen and bath counters
- Stainless steel appliances
- Kitchen center island

FEATURES

Floor plans are not to scale. Design and Development by Lander Group. We reserve the right to adjust features, pricing, and availability at any time.





